Student Affairs and Athletics Committee

June 2023

RADFORD UNIVERSITY Board of Visitors

Page 1 of 39



STUDENT AFFAIRS AND ATHLETICS COMMITTEE 2:45 P.M. ** JUNE 8, 2023 KYLE HALL, ROOM 340, RADFORD, VA

DRAFT AGENDA

- CALL TO ORDER
- APPROVAL OF AGENDA
- APPROVAL OF MINUTES • March 23, 2023
- INTERCOLLEGIATE ATHLETICS UPDATE

 2022-23 Goals Progress
 Intercollegiate Attribute
 <lin
- STUDENT GOVERNMENT ASSOCIATION
- STUDENT AFFAIRS UPDATE o 2022-2023 Goals Progress
- OTHER BUSINESS
- ADJOURNMENT

** All start times for committees are approximate only. Meetings may begin either before or after the listed start time as committee members are ready to proceed.

COMMITTEE MEMBERS

Mr. David Smith, Chair
Ms. Georgia Anne Snyder-Falkinham, Vice Chair
Mr. James Turk
Ms. Lisa Throckmorton
Mr. George Mendiola
Ms. Michaela Baker (Non-Voting Student Advisory Member)

Mr. David A. Smith, Chair

Mr. David A. Smith, Chair

Mr. David A. Smith, Chair

Mr. Robert G. Lineburg, *Director of Athletics*

Ms. Justine McLaughlin, Student Government Association President

Dr. Susan Trageser, Vice President for Student Affairs

Mr. David A. Smith, Chair

June 2023 Meeting Materials

RADFORD UNIVERSITY

Board of Visitors

Page 3 of 39

Intercollegiate Athletics



Page 4 of 39

June 8, 2023

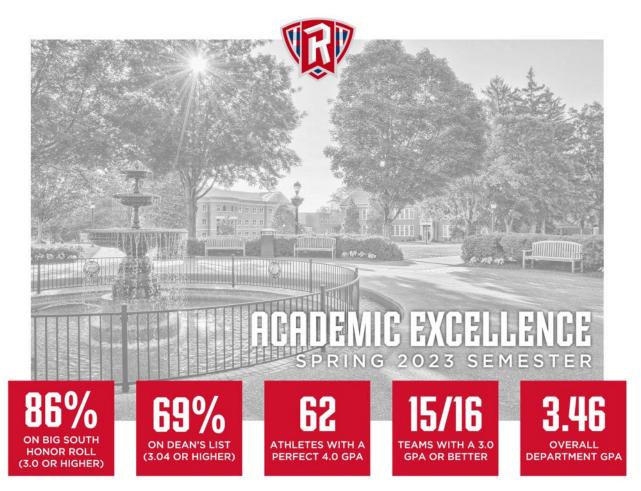
Board of Visitors

Agenda

- Academic Success
- Student-Athlete Experience
- Competitive Excellence
- Transformation/Congressional Subcommittee
- Big South Scholarship Comparison
- Resource Development

Page 5 of 39





Page 6 of 39

Intercollegiate Athletics



Extended Partnership with Nike and BSN Sports

Page 7 of 39

Intercollegiate Athletics

Competitive Excellence

Radford Men's Golf

- Highlanders finished 1st in stroke play
- Lost to CSU in match play semifinals

Bryce Corbett

- Big South Individual Champion
- Big South Golfer of the Year
- Big South First Team All-Conference

Nathan Piatt

Big South Honorable Mention

Nicholas Taliaferro

• Big South All-Academic Team



Intercollegiate Athletics

Competitive Excellence

SELTT CO22-23 BIG SOUTH GEORGE F. "BUDDY" SASSER CUP STANDINGS



SASSER CUP STANDINGS

1.	High Point 8.55
2.	Campbell
З.	Charleston Southern
4.	USC Upstate 5.90
5.	Radford 5.84
6.	Gardner-Webb 5.82
7.	UNC Asheville 5.60
8.	Longwood 5.08
9.	Presbyterian College

Winthrop 4.03

10



WOMEN'S ALL-SP	ORTS STANDINGS
----------------	----------------

1.	High Point 9.44
2.	Campbell
З.	Charleston Southern
4.	Gardner-Webb 6.23
5.	Radford 5.73
6.	USC Upstate 5.50
7.	Longwood 5.21
8.	UNC Asheville
9.	Presbyterian College
10.	Winthrop 3.06

MEN'S ALL-SPORTS STANDINGS Campbell 8.03

	2
	З
319	4
	5
	6
	7

2. Charleston Southern 7.542 3. High Point 7.536 4. Gardner-Webb 5.31 5. UNC Asheville 6.57 6. USC Upstate 6.36 7. Radford 6.04 8. Winthrop 5.29 9. Longwood 4.92 10. Presbyterian College 4.33

Page 9 of 39

Intercollegiate Athletics

Transformation/Congressional Subcommittee

- **1. NCAA Transformation Committee Update**
- 2. Congressional Subcommittee on Athletics



Big South Scholarship Comparison

	BASEBALL						
	Ranked by	/ Equivalencies		Ranked by Budget			
	Equiv.	Budget		Equiv.	Budget		
1	11.7	\$518,088.00	1	9.5	\$519,650.00		
2	11.51	\$440,895.00	2	11.7	\$518,088.00		
3	10.69	\$147,750.00	3	11.51	\$440,895.00		
4	10.26	\$303,000.00	4	10	\$409,900.00		
5	10.13	\$272,154.00	5	10.26	\$303,000.00		
6	10	\$409,900.00	6	10.13	\$272,154.00		
7	9.78	\$247,000.00	7	9.78	\$247,000.00		
8	9.5	\$519,650.00	8	10.69	\$147,750.00		

MEN'S BASKETBALL*						
	Ranked by	/ Equivalencies		Ranked	l by Budget	
	Equiv.	Budget		Equiv.	Budget	
1	13	\$711,100.00	1	13	\$711,100.00	
2	13	\$635,492.00	2	13	\$635,492.00	
3	13	\$575,653.00	3	13	\$575,653.00	
4	13	\$552,870.00	4	13	\$552,870.00	
5	13	\$395,000.00	5	13	\$395,000.00	
6	13	\$282,963.00	6	12.54	\$383,092.00	
7	13	\$268,581.00	7	13	\$282,963.00	
8	12.54	\$383,092.00	8	13	\$268,581.00	

MEN'S XC / TRACK & FIELD*						
	Ranked by	/ Equivalencies		Ranked	d by Budget	
	Equiv.	Budget		Equiv.	Budget	
1	8.93	\$180,000.00	1	8.4	\$344,316.00	
2	8.4	\$344,316.00	2	6.31	\$292,930.00	
3	6.31	\$293,930.00	3	8.93	\$180,000.00	
4	5.59	\$70,000.00	4	3.5	\$154,984.00	
5	3.5	\$154,984.00	5	1.5	\$82,050.00	
6	3	\$80,500.00	6	3	\$80,500.00	
7	1.5	\$82,050.00	7	5.59	\$70,000.00	
8	1.4*	\$60,000.00	8	1.4*	\$60,000.00	

MEN'S GOLF						
	Ranked by	/ Equivalencies		Rankeo	d by Budget	
	Equiv.	Budget		Equiv.	Budget	
1	4.5	\$199,265.00	1	4.5	\$199,265.00	
2	4.45	\$167,960.00	2	3.1	\$169,570.00	
3	3.64	\$60,750.00	3	4.45	\$167,960.00	
4	3.4	\$139,366.00	4	3.4	\$139,366.00	
5	3.26	\$75,500.00	5	2.76	\$78,000.00	
6	3.1	\$169,570.00	6	3.26	\$75,500.00	
7	2.76	\$78,000,00	7	3.64	\$60,750,00	

MEN'S TENNIS						
	Ranked by Equivalencies			Ranked	l by Budget	
	Equiv.	Budget		Equiv.	Budget	
1	4.5	\$246,150.00	1	4.5	\$246,150.00	
2	4.5	\$199,265.00	2	4.5	\$199,265.00	
3	4.5	\$167,960.00	3	4.5	\$167,960.00	
4	4.14	\$114,000.00	4	4.14	\$114,000.00	
5	2.86	\$100,000.00	5	2.86	\$100,000.00	

MEN'S SOCCER						
	Ranked by	/ Equivalencies		Rankeo	l by Budget	
	Equiv.	Budget		Equiv.	Budget	
1	9.9	\$438,382.00	1	9.9	\$438,382.00	
2	8.89	\$398,905.00	2	8.89	\$398,905.00	
3	8.76	\$131,000.00	3	7.2	\$393,840.00	
4	8.46	\$181,000.00	4	8.46	\$181,000.00	
5	7.2	\$393,840.00	5	8.76	\$131,000.00	
6	5.98	\$121,000.00	6	5.98	\$121,000.00	
7	4.36	\$100,000.00	7	4.36	\$100,000.00	

WOMEN'S TENNIS						
	Ranked by	/ Equivalencies		Ranked by Budget		
	Equiv.	Budget		Equiv.	Budget	
1	8	\$354,248.00	1	8	\$354,248.00	
2	7	\$209,950.00	2	6.3	\$258,237.00	
3	6.47	\$152,000.00	3	4	\$218,800.00	
4	6.3	\$258,237.00	4	7	\$209,950.00	
5	4	\$218,800.00	5	6.47	\$152,000.00	
6	1.66	\$100,000.00	6	1.66	\$100,000.00	

WOMEN'S BASKETBALL*						
	Ranked by	/ Equivalencies		Rankeo	d by Budget	
	Equiv.	Budget		Equiv.	Budget	
1	15	\$664,215.00	1	15	\$664,215.00	
2	15	\$306,055.00	2	12	\$656,400.00	
3	14	\$635,492.00	3	14	\$635,492.00	
4	15	\$445,000.00	4	13	\$552,870.00	
5	14	\$310,114.00	5	15	\$445,000.00	
6	13	\$552,870.00	6	12.74	\$412,560.00	
7	12.74	\$412,560.00	7	14	\$310,114.00	
8	12	\$656,400.00	8	15	\$306,055.00	

WOMEN'S LACROSSE										
	Ranked by	/ Equivalencies		Ranked by Budget						
	Equiv.	Budget		Equiv.	Budget					
1	11.6	\$513,660.00	1	11.6	\$513,660.00					
2	7.22	\$293,930.00	2	6.1	\$333,670.00					
3	6.1	\$333,670.00	3	7.22	\$293,930.00					
4	4.32	\$91,980.00	4	2.97	\$100,000.00					
5	2.97	\$100,000.00	5	4.32	Page 11.0f 3					

RADFORD UNIVERSITY

Intercollegiate Athletics

Big South Scholarship Comparison

WOMEN'S XC / TRACK & FIELD					WOMEN'S SOCCER						WOMEN'S GOLF						
	Ranked by Equivalencies Ranked by Budget				Ranked by Equivalencies			Ranked by Budget			Ranked by Equivalencies			Ranked by Budget			
	Equiv.	Budget		Equiv.	Budget		Equiv.	Budget		Equiv.	Budget		Equiv.	Budget		Equiv.	Budget
1	11.9	\$487,781.00	1	11.9	\$487,781.00	1	14	\$619,934.00	1	14	\$619,934.00	1	6	\$265,686.00	1	6	\$265,686.00
2	9.81	\$461,890.00	2	9.81	\$461,890.00	2	10.54	\$461,890.00	2	10.54	\$461,890.00	2	5.3	\$149,000.00	2	4.9	\$200,851.00
3	8.82	\$285,000.00	3	8.82	\$285,000.00	3	10.29	\$144,000.00	3	7.2	\$393,840.00	3	4.9	\$200,851.00	3	3.1	\$169,570.00
4	5.64	\$119,400.00	4	3.5	\$154,984.00	4	9.4	\$385,306.00	4	9.4	\$385,306.00	4	4.89	\$77,250.00	4	4.06	\$167,960.00
5	5.33	\$137,000.00	5	5.33	\$137,000.00	5	9.39	\$242,000.00	5	9.39	\$242,000.00	5	4.06	\$167,960.00	5	5.3	\$149,000.00
6	4.23	\$85,000.00	6	5.64	\$119,400.00	6	8.24	\$200,000.00	6	8.24	\$200,000.00	6	3.1	\$169,570.00	6	2.73	\$83,813.00
7	3.5	\$154,984.00	7	4.23	\$85,000.00	7	7.2	\$393,840.00	7	10.29	\$144,000.00	7	2.92	\$78,000.00	7	2.92	\$78,000.00
8	1.5	\$82,050.00	8	1.5	\$82,050.00	8	4.34	\$100,923.00	8	4.34	\$100,923.00	8	2.73	\$83,813.00	8	4.89	\$77,250.00

	VOLLEYBALL							SOFTBALL						
	Ranked by	/ Equivalencies		Ranke	d by Budget			Ranked by	/ Equivalencies		Ranked	d by Budget		
	Equiv.	Budget		Equiv.	Budget			Equiv.	Budget		Equiv.	Budget		
1	12	\$356,915.00	1	8.7	\$475,890.00		1	12	\$531,372.00	1	12	\$531,372.00		
2	9.09	\$230,000.00	2	8.9	\$364,811.00		2	10.6	\$150,500.00	2	9.5	\$519,650.00		
3	8.9	\$364,811.00	3	12	\$356,915.00		3	10.47	\$419,900.00	3	10.47	\$419,900.00		
4	8.76	\$181,326.00	4	7.65	\$277,628.00		4	9.5	\$519,650.00	4	8.9	\$364,811.00		
5	8.7	\$475,890.00	5	7.31	\$270,000.00		5	8.9	\$364,811.00	5	7.14	\$215,000.00		
6	7.65	\$277,628.00	6	9.09	\$230,000.00		6	7.14	\$215,000.00	6	10.6	\$150,500.00		
7	7.31	\$270,000.00	7	8.76	\$181,326.00		7	5.33	\$143,700.00	7	5.33	\$143,700.00		

Campbell and High Point are not included in the rankings for any sport.

Page 12 of 39

RADFORD UNIVERSITY

Intercollegiate Athletics

Resource Development

Radford Sports Properties Revenue Update (5/20/23):

- Overall Revenue:
- Overall Percentage to Budget:
- Cash Revenue Target:
- Trade Revenue Target:

2022-23 Items of Note:

- 10% increase in total revenue from the previous year
- 2023-24 total revenue already at \$308,150 with multi-year agreement rollovers and new contracts

2022-23 Fund Drive Update (5/31/23):

	FY23	FY23 GOALS				
Total New Gifts & Pledges	\$1,203,551	\$1,000,000				
Unrestricted	\$446,409	\$300,000				
Athletic Donors	1,128	1,000 Page 13 o				

\$359,250 (\$215,000 cash / \$108,750 trade / \$35,500 HC) 114% (\$315,000) 100% (\$215,000) 108% (\$100,000)

Intercollegiate Athletics

2023 Red & White Gala

April 28, 2023



Raised over \$143,000 with 289 attendees. After expenses, we netted over \$86,000.





RADFORD UNIVERSITY

Intercollegiate Athletics

Discussion

Page 15 of 39

Intercollegiate Athletics

Student Government Association End of Year Report

RADFORD UNIVERSITY

Page 16 of 39

June 8, 2023

Board of Visitors

Unity Fest 2023

Celebrating togetherness and community







RADFORD UNIVERSITY

Student Government Association

SGA plans for the future

Executive officers for 2023-2024:

- President: Lora Ellen Starr
- Vice-President: Kay Brown
- Chief of Staff: I'yonah Cartwright
- Chief Activities Officer: Fernando Escobar-Medina
- Chief Financial Officer: Jada Freeman

Page 18 of 39

RADFORD UNIVERSITY

Student Affairs and Athletics Committee

Congrats to our SGA Rad Grads



Student Affairs and Athletics Committee

Questions?

Page 20 of 39

Student Affairs and Athletics Committee

Student Affairs 2022-2023 Goal Progress

RADFORD UNIVERSITY

Page 21 of 39

Board of Visitors

June 8, 2023

Areas of Focus

- Assessment and Process Improvement
- Student Employment Experience and Success Plan
- Professional Development



RADFORD UNIVERSITY

Student Affairs and Athletics Committee

Professional Development

Develop and implement professional development opportunities for professional staff using data from the professional development survey that was conducted in summer 2022.

- Positively impact staff retention
- Promote staff well-being
- Enhance staff excellence



Page 23 of 39

Student Affairs and Athletics Committee

Professional Development: Progress

- Updated the division professional development plan
- Re-envisioned staff gatherings
- Executed series of sessions on CliftonStrengths




Page 24 of 39

Student Affairs and Athletics Committee

Professional Development: Outcomes

- Educate staff on best practices
- Network with other staff in Student Affairs
- Improve skills related to position
- Keep up to date on current trends, ideas and skills within Student Affairs and Higher Education



Page 25 of 39

Student Affairs and Athletics Committee

Professional Development: Next Steps

- Summer 2022 survey will be used as a baseline for future surveys, will conduct this survey again in spring 2024
- Targets
- Plans



Student Affairs and Athletics Committee



Student Employment Initiative

Student Affairs and Athletics Committee

Page 27 of 39

The Numbers



9

Equity and Inclusion Technology

student employees Page 28 of 39

Student Affairs and Athletics Committee

COMPETENCY FOCUS AREA

Teamwork

Leadership

Critical Thinking

Career & Self-Development

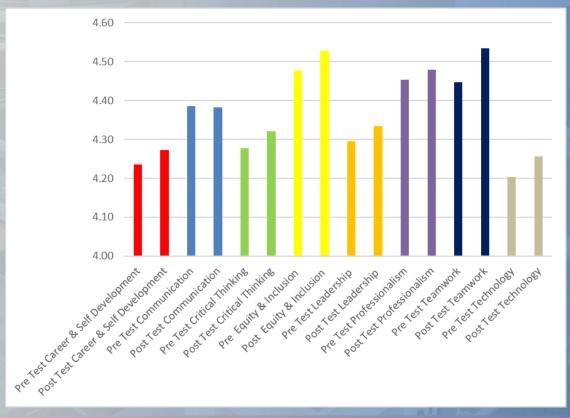


Student Affairs and Athletics Committee

ACTION TOWARD LEARNING




Pre/Post Competency Scores



Student Affairs and Athletics Committee

Looking Forward

- Enhance student engagement through programming, student outreach initiatives and campus traditions.
- Implement the "Student Employment Initiative" to provide students employed in the Division of Student Affairs with meaningful learning and engagement opportunities that contribute to student success, which we define as retention rates, completion rates and grade point averages.



Student Affairs and Athletics Committee

Looking Forward

- Enhance student wellness services and spaces to positively impact multidimensional well-being to include digital, educational, experiential and environmental opportunities.
- Foster student success through evaluation of process, streamlining services and removal of barriers.
- Maintain high standards and support continuous improvement of staff members toward student success.



Page 33 of 39

Student Affairs and Athletics Committee

Discussion

Page 34 of 39

Student Affairs and Athletics Committee

Minutes

RADFORD UNIVERSITY

Board of Visitors

Page 35 of 39



Board of Visitors

STUDENT AFFAIRS AND ATHLETICS COMMITTEE 2:30 P.M. MARCH 23, 2023 KYLE HALL, ROOM 340, RADFORD, VA

MINUTES

COMMITTEE MEMBERS PRESENT

Mr. David Smith, Chair Mr. Georgia Anne Snyder-Falkinham, Vice Chair Mr. George Mendiola, Jr. Ms. Lisa Throckmorton Mr. James Turk

COMMITTEE MEMBERS ABSENT

Ms. Michaela Baker, Non-Voting Student Advisory Member

OTHERS PRESENT

Dr. Bret Danilowicz, President

Ms. Karen Casteele, Secretary to the Board of Visitors and Special Assistant to the President Dr. Marten denBoer, Interim Provost and Senior Vice President for Academic Affairs Dr. Robert Hoover, Vice President for Finance and Administration Dr. Angela Joyner, Vice President for Economic Development and Corporate Education Mr. Mike Melis, Senior Assistant Attorney General, Office of the Attorney General Dr. Susan Trageser, Vice President for Student Affairs Ms. Penny White, Interim Vice President for University Advancement and University Relations

CALL TO ORDER

Mr. David Smith, Chair, formally called the meeting to order at 2:32 pm in Kyle Hall on the campus of Radford University.

APPROVAL OF AGENDA

Mr. Smith asked for a motion to approve the March 23, 2023 meeting agenda for the Student Affairs and Athletics Committee, as published. Ms. Georgia Ann Snyder-Falkinham so moved, Ms. Lisa Throckmorton seconded the motion and the motion carried unanimously.

REPORTS

Ms. Justine McLaughlin, Student Government Association President, presented an update on SGA initiatives and programming. SGA hosted Advocacy Day with 48 students participating in the annual event that provides students the opportunity to advocate to members of the Virginia General Assembly on behalf of the university. Justine thanked Board of Visitors member, Jennifer Gilbert, for hosting a legislative panel for participants. Radford University was recognized on the House and Senate floors.

As part of an initiative to increase student involvement in the Radford community, SGA participated in community service projects in conjunction with the Women's Resource Center and held a Valentine's Day event at McHarg Elementary. The annual UnityFest event, a community celebration of diversity and inclusion, will be held in April.

Ms. C'erra Rhodes, Student Representative to SCHEV, updated the committee on the focus of the SCHEV Student Advisory Council this year. Ms. Brianna Bray was the other appointed student SCHEV representative but was unable to attend the meeting. The Council meetings were held both virtually and in person to allow for more participation. The members organized into three subcommittees: Mental Health; Sexual Assault and Harassment; and Diversity, Equity and Inclusion. The committees shared resources available to students on their respective campuses and avenues to make students aware of these resources.

Dr. Susan Trageser, Vice President for Student Affairs, gave an update on the Student Affairs goals. Through process mapping, Student Affairs staff have been reviewing and updating policies, business practices and procedures to increase efficiency, reduce errors and ensure compliance all with the goal of easing student use and access. Student Affairs has developed a student employment success plan. The plan implements academic success interventions, intentional check-ins and referrals to other departments for student employees when needed. The goal is that students will articulate skill development as outlined by NACE competencies. Within Student Affairs there are currently 263 student employees and 32 supervisors.

The Military Resource Center (MRC) was moved to the Division of Student Affairs which has allowed for a full-time director and direct student support for military affiliated students. The MRC, along with two veteran students, had the honor of being highlighted on the Lifetime TV Military Makeover Operation Career show. Staff have begun attending education fairs on military bases to meet with potential students.

The Higher Ground, wilderness orientation program, was launched during the fall semester. The program takes place over five days, camping at Selu Conservancy and focusing on using resources and problem solving to navigate conflicts. In addition to professional staff, student employees are trained over a two-year period to become certified to lead such wilderness trips.

Fraternity and Sorority Life (FSL) continues to make strides to reshape the culture of the community. The new member academy was launched this year. The training focuses on community service, officer training, and diversity and inclusion. There was 100% completion of the academy by new FSL members in the fall semester. Anti-hazing training, as outlined under Adam's Law, was implemented. Nearly all FSL members have completed the training.

Mr. Robert Lineburg, Director of Athletics, shared information on academic success, the studentathlete experience and subcommittee updates. The combined GPA for all student athletes for the fall semester was 3.3 with 66 athletes having a 4.0 GPA. Women's Indoor Track and Field, along with both Men's and Women's Basketball teams, had successful seasons ranked in the Big South Conference. There is currently a shortage of athletic trainers across the country. Requirements for athletic trainers is being updated to help support the demand. The NCAA D1 Transformation Committee has completed their work and issued a final report on January 3, 2023.

Sports Synergy has been secured to develop a feasibility study focused on allowing outside entities to host events at the athletic facilities. Mental health initiatives have been put in place for student-athletes including support groups, counseling hours held in the athletic facilities and participation in the Healthy Highlanders and Suicide Prevention programs.

Mr. Lineburg gave an overview of athletic fundraising efforts. There has been an increase in corporate sponsorships. There has also been an increase in participation from season ticket holders due to the new courtside lounge.

ADJOURNMENT

With no further business to come before the Committee, Mr. Smith adjourned the meeting at 3:37 p.m.

Respectfully submitted,

Ms. Jenni Webb Executive Assistant to the Vice President for Student Affairs Secretary to the Committee

End of Board of Visitors Materials

